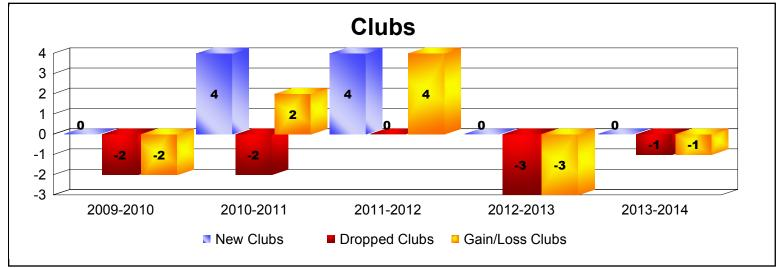
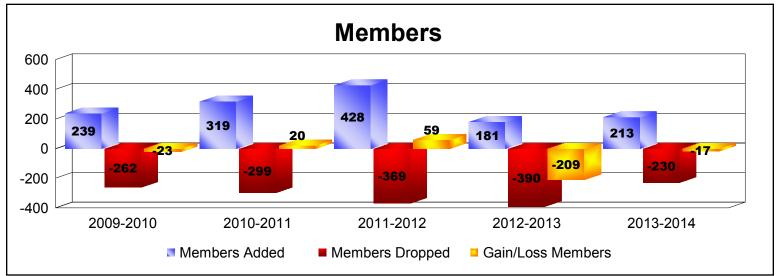
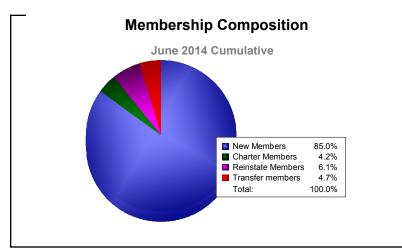
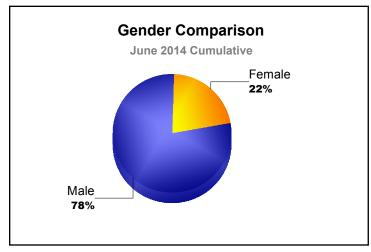
District 4 A1 As of June 2014 Cumulative

Year	New Clubs	Dropped Clubs	Gain/ Loss Clubs	New Members	Charter Members	Reinstate Members	Transfer Members	Total Member Added	Total Members Dropped	Gain/ Loss Members
2009-2010	0	-2	-2	211	0	11	17	239	-262	-23
2010-2011	4	-2	2	191	96	17	15	319	-299	20
2011-2012	4	0	4	204	187	11	26	428	-369	59
2012-2013	0	-3	-3	156	6	13	6	181	-390	-209
2013-2014	0	-1	-1	181	9	13	10	213	-230	-17
Average	2	-2	0	189	60	13	15	276	-310	-34









MBR0065 Page 1 of 1 9/2/2014 12:28:19PM